
Fire Sentry SS2 Fire and Flame Detectors Honeywell





SS2 UV/IR Flame Detector Fire and Flame Detector

Fire Sentry SS2 Detector







Features

- Multi-Spectrum senses energy in the UV, Vis and WideBand IRTM
- False alarm immunity
- Detects hydrocarbon and non-hydrocarbon fires
- Microprocessor based algorithms: FirePicTM and Tri-Mode PlotTM
- · Wide field of view and solar blind
- Wide temperature range of operation
- Explosion-proof housing
- FS2000™ System compatible or standalone operation
- Compatible with approved fire alarm panels

SS2-A & SS2-AN UV/IR Digital Fire and Flame Detector

- •Oil. Gas & Petrochemical Facilities
- •Gas Turbines
- Compressor Stations
- Power Plants
- •Silane & Hydrogen Gas Storage
- Aircraft Hangers
- Warehouses

SS2-AM & SS2-AML UV/IR Ultra-High Speed Digital Fire and Flame Detector

- Munitions production
- Explosives production
- •Manufacture of other explosive material
- •Silane & Hydrogen gas storage

SS2-AH & SS2-AHD UV/IR Ultra-High Speed Digital Fire and Flame Detector

- Sodium Azide propellant manufacture
- Automotive Air Bag manufacture

SS2-A & SS2-AN Multi-Spectrum Digital Electro-Optical Fire Detector

Fire Sentry SS2-A and Fire Sentry SS2-AN

The Fire Sentry SS2-A, (latching Fire Alarm relay), and Fire Sentry SS2-AN (non-latching Fire Alarm relay), represent the world's pre-eminent UV/IR technology for Electro-Optical fire and flame detectors, with thousands successfully operating in a multitude of installations worldwide. This detector senses radiant energy in the Ultraviolet (UV), Visible and Wide Band IR™ spectrum. The radiant energy from all types of flaming fires will alert the detector to their presence.

The field-of-view is the widest in the industry with a 120° cone of vision. This means each detector can cover more hazard area. Greater sensitivity also increases the volume of coverage by the detector, up to four times more than some other detectors.

Fire Sentry SS2-AM and Fire Sentry SS2-AML

The Fire Sentry SS2-AM, (latching Fire Alarm relay), and Fire Sentry SS2-AML (non-latching Fire Alarm relay), represent the world's pre-eminent Ultra-High Speed UV/IR technology for Electro-Optical fire and flame detectors, successfully operating in a multitude of installations worldwide. This detector senses radiant energy in the Ultraviolet (UV), Visible and Wide Band IR™ spectrum. The radiant energy from all types of flaming fires will alert the detector to their presence.

The field-of-view is the widest in the industry with a 120° cone of vision. This means each detector can cover more hazardous area.



Fire Sentry SS2 Detector







The field of view for the Fire Sentry SS4 detectors is the widest in the industry with a 120° cone of vision. This means more hazard area can be covered by each detector. Greater sensitivity also increases the volume covered by each detector, up to four times more than some other detectors.

Using sophisticated microprocessor signal processing algorithms, false alarm rejection is maximized – with virtual immunity to false alarms from arc welding, corona discharge and other common non-fire sources.

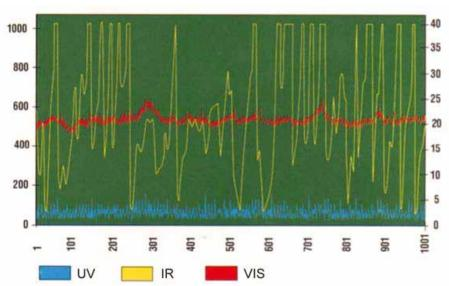
Operation

The SS2 operates from standard 24 Volt DC power and interfaces to approved fire alarm panels or standard PLC's. When power is applied, an internal self test is performed and the fault relay resets to show no faults. The detector is then in normal operation.

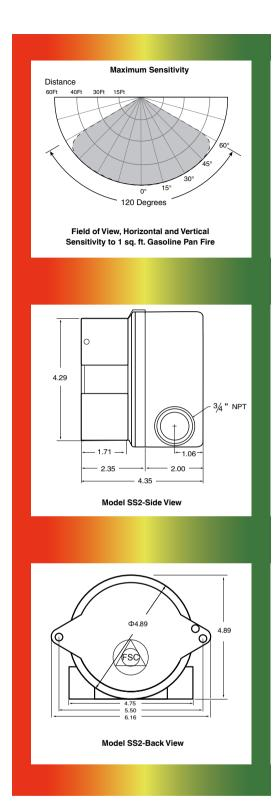
The front LEDs flash every ten seconds to indicate power is on. The continuous spectral data stream of information from the sensor array is analyzed by the microprocessor. On Alarm, the detector activates the alarm relay and stores all of the pre-fire spectral data from the sensor array in non-volatile memory for retrieval and evaluation. This Fire Pic^{TM} data can be used to postulate the cause of the fire.

As part of the FS2000[™] System, the the lens and complete optical path can be checked using COP-i[™] Test Sources in the system. Connection into the FS2000[™] System is by the four wire RS-485 FireBus[™].

Tri-Mode Plot Shown on Computer Display







SPECIFICATIONS		
Response Time	2-5 seconds to 1 sq. ft. of gasoline pan	
nesponse fille	Fire at 60 ft.	
Field-of-View		
Field-of-view	120 degrees cone of vision	
	(60 degrees from on axis).	
Spectral Sensitivity	Ultraviolet:	185 to 260 nanometers
	Wide Band Infrared:	
	Visible:	400 to 700 nanometers
Input Power	24 VDC nominal (20.4 to 34 VDC)	
Power	56 mA normal operation, typical	
Consumption	75 mA alarm condition, typical	
Relay Outputs	Fire Alarm Relay:	NO & NC contacts
		Latching /Non-Latching, factory set
		Normally de-energized
	Fault Relay	NO & NC contacts
		Normally energized
		Relay contact ratings:
		0.5 A at 120 VAC, 1.0 A at 24 VDC
Operating	-40to + 185°F	
Temperature	- 40 to + 85° C	
Humidity Range	10 to 90% RH, non-condensing	
Weight	4 pounds - Aluminum	
	7.5 pounds - Stainless Steel	
Housing	Copper-free aluminum (less than 0.4%)	
	powder coated NEMA4 IP66, tamper resistant	
	with integral dual 3/4" NPT conduit openings	
	Stainless steel hous	ing available
Electrical	Explosion-Proof	
Classification	Class I, Div. 1 & 2, Groups B, C, & D	
	Class II, Div. 1 & 2, Groups E, F, & G	
	Class III.	
Mounting	Swivel bracket assembly	
Warranty	Two years from factory shipping date	
	Extended warranty a	available.
ORDERING INFORMATIO	N	
SS2-A	Electro-Optical Detector, latching	
SS2-AN	Electro-Optical Detector, non-latching	
SM4	Stainless Steel Swivel Mount	
FT-2145	Explosion-proof Test Lamp	
CM1-A	Wall-mount Controller	

Customer business centre

Korea: +82-2-69090300 **Singapore**: +65-65803776 **Australia**: +61-3-94642770 Taiwan: +886-3-5169284 China: +86-21-28943293

Technical Services

AP: ha.ap.service@honeywell.com EMEA: ha.emea.service@honeywell.com US: ha.us.service@honeywell.com

www.honeywell.com



Please Note: While every effort has been made to ensure accuracy in this publication, no responsibility can be accepted for errors or omissions. Data may change, as well as legislation, and you are strongly advised to obtain copies of the most recently issued regulations, standards, and guidelines. This publication is not intended to form the basis of a contract.

DS01144_v1 06/12 © 2012 Honeywell Analytics